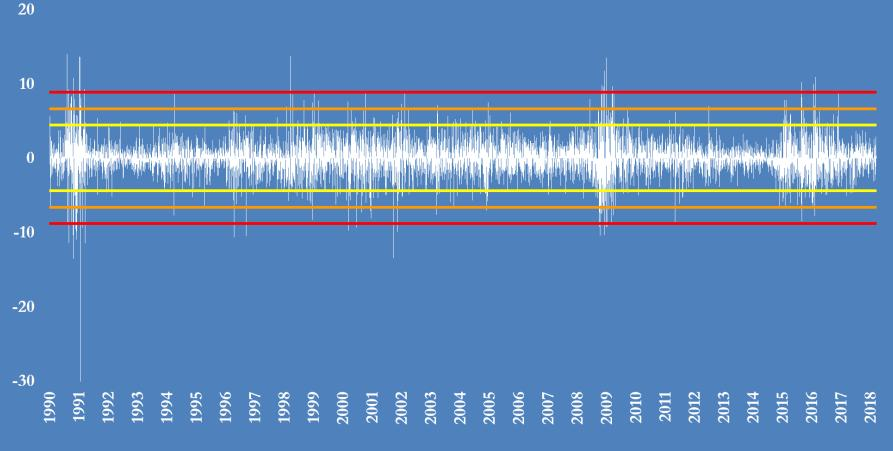
Brent price volatility Selected indicators

JOHN KEMP REUTERS 16 March 2018



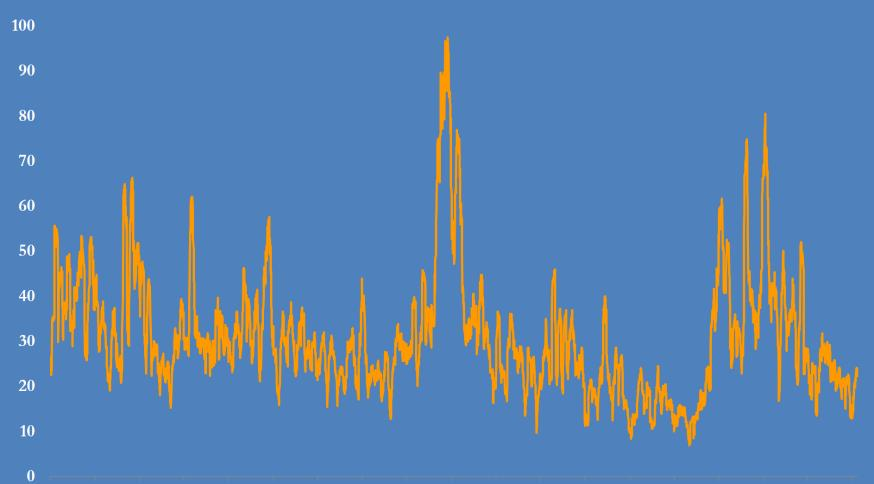


- Brent 1st Month Futures One-Day Percent Change
- —Mean percent change + / 2 standard deviations
- —Mean percent change + / 3 standard deviations
- --- Mean Percent Change + / 4 standard deviations

Source: Thomson Reuters Eikon

@JKempEnergy



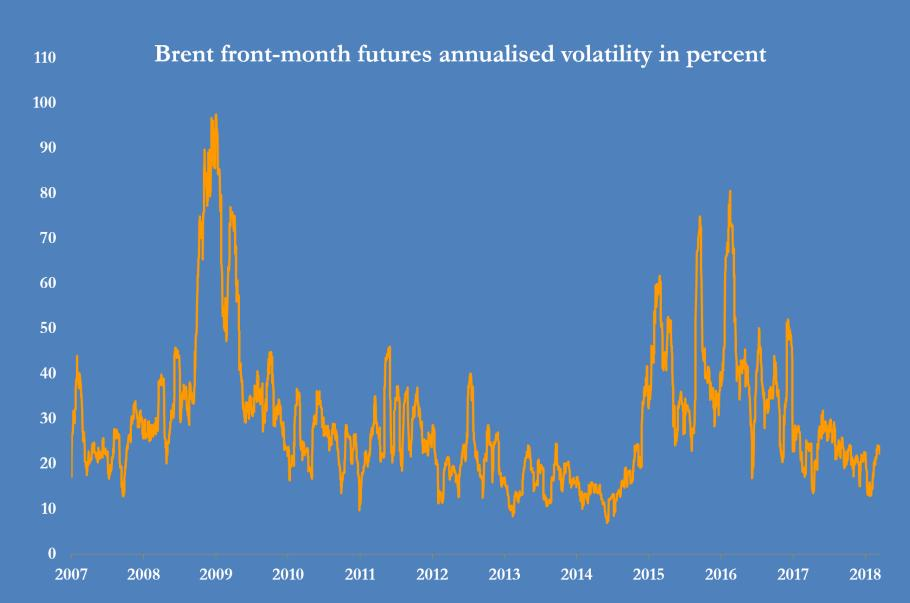


2000 2001 2002 2003 2004 2005 2006 2007 2008 2009 2010 2011 2012 2013 2014 2015 2016 2017 2018

Source: Thomson Reuters Eikon, ICE Futures Europe

110

@JKempEnergy



Source: Thomson Reuters Eikon, ICE Futures Europe

@JKempEnergy